

# $\sim$ CCM Hockey 5050 Ζ







#### AXIS

| PADS OPTIONS                |       |
|-----------------------------|-------|
| CORE                        | 5     |
| FLEX                        | 5     |
| INNER CHANNEL / LEG CHANNEL | 6     |
| KNEE STRAPS                 | 7     |
| BOOT STRAP                  | 7     |
| CENTER LEG                  | 8     |
| KNEE CRADLE                 | 8     |
| THIGH PROTECTOR             | 8     |
| TOE ARRANGEMENT             | 9     |
| BOOT CHANNEL                | 9     |
| CATCH GLOVE OPTIONS         | 10-11 |
| BLOCKER OPTIONS             | 11-12 |
|                             |       |

#### EXTREME FLEX 4 GOALIE STICKS

| PADS OPTIONS                |      |
|-----------------------------|------|
| CORE                        | 15   |
| FLEX                        | 15   |
| KNEE CRADDLE                | 15   |
| INNER CHANNEL / LEG CHANNEL | 16   |
| KNEE CRADDLE                | 17   |
| BOOT STRAP                  | 17   |
| CENTER LEG                  | 18   |
| TOE ARRANGEMENT             | 18   |
| BOOT CHANNEL                | 18   |
| HIGH PROTECTOR              | 19   |
| CATCH GLOVE OPTIONS         | 19-2 |
| BLOCKER OPTIONS             | 50-5 |
|                             |      |

| AXIS PRO         | 24-25 |
|------------------|-------|
| EXTREME FLEX 4   | 26-27 |
| AXIS             | 28    |
| EXTREME FLEX PRO | 29    |
| CURVE CHART      | 30-31 |



# AXIS / EXTREME FLEX 4

EVERY GOALIE IS UNIQUE IN HOW THEY PLAY AND HOW THEY WANT THEIR EQUIPMENT TO FEEL AND PERFORM. THE CCM AXIS AND THE CCM EXTREME FLEX 4 CUSTOM PROGRAM IS DESIGNED TO ENSURE YOU ARE PROPERLY GEARED UP EACH TIME YOU STEP ONTO THE ICE.

THIS CUSTOMIZER OFFERS YOU THE ABILITY TO SEARCH THROUGH A VAST ARRAY OF OPTIONS TO CUSTOMIZE YOUR GEAR FOR THE BEST FIT, FLEX, STRAP SET-UP AND LEG CHANNEL FOR YOU TO PERFORM AT YOUR BEST!

#### VISIT WWW.CCMHOCKEY.COM

TO CHECK OUT THE CCM AXIS AND CCM EXTREME FLEX 4 CUSTOMIZERS, AND START SELECTING THE BEST COMBINATION OF SPECS AND COLOURS FOR YOUR GAME!

# AXIS PADS

WHERE MOST PADS ARE AN EVOLUTION OF THE PREVIOUS GENERATION, NEW AXIS GOALIE PADS ARE A FULL-ON REVOLUTION. INSPIRED BY MODERN GOALTENDING TECHNIQUES, THE LIGHTWEIGHT CORE CONSTRUCTION HAS BEEN COMPLETELY REDESIGNED TO DELIVER THE MOST AGGRESSIVE REBOUND YET. THIS IS WHAT LIGHTWEIGHT POWER LOOKS LIKE.

#### TECH 001

#### LITEXCORE TECHNOLOGY

LIGHTWEIGHT CORE CONSTRUCTION WITH A PRE-CURVED SHAPE FOR STRENGTH, STRUCTURAL INTEGRITY AND MAXIMUM COVERAGE IN YOUR BUTTERFLY.

#### TECH 002

#### MAX REBOUND+ TECHNOLOGY

INCREDIBLY RESPONSIVE FOAM BUILT INTO THE FACE OF THE PAD FOR EXTREMELY POWERFUL REBOUNDS.



#### TECH 003

#### QUICK MOTION STRAP SYSTEM

RESPONSIVE SYSTEM FOR FASTER DROP VELOCITY AND BUTTERFLY RECOVERY.





#### CORE OPTIONS

RE-ENGINEERED INJECTION MOLDED INNER CORE DESIGN WITH THINNER PROFILE TO REDUCE WEIGHT WHERE IT MATTERS TO MAXIMIZE PERFORMANCE. THE THREE MOLDED CORE DESIGNS ARE OFFERED TO PROVIDE FLEX OPTIONS FROM BELOW THE KNEE UP TO THE THIGH TO MAXIMIZE YOUR FIVE-HOLE COVERAGE BASED ON HOW WIDE OR NARROW YOUR BUTTERFLY IS.



**NO BREAK CORE** THE NO BREAK GOAL PAD IS DESIGNED TO BE A STIFFER GOAL PAD TO PROVIDE SOLID SEAL TO THE ICE. "OFFERED IN PRECURVED & STRAIGHT.



SINGLE BREAK CORE THE SINGLE BREAK CORE IS DESIGNED TO BE A STIFFER PAD WITH ONE INTERNAL BREAK BELOW THE KNEE FOR FLEXIBILITY AND MOBILITY. "OFFERED IN PRECURVED & STRAIGHT. 

#### DOUBLE BREAK CORE

THE DOUBLE BREAK CORE IS DESIGNED WITH 2 INTERNAL BREAKS ABOVE AND BELOW THE KNEE TO FACILITATE 5 HOLE CLOSURE. "OFFERED IN PRECURVED ONLY.

FLEX OPTIONS

FLEX OPTIONS OPTIMIZE INTERNAL AND EXTERNAL FLEX POINTS THAT CAN PROVIDE MAXIMUM COVERAGE based on the width of your butterfly and desired flexibility above the knee.



C

#### INNER CHANNEL / LEG CHANNEL OPTIONS

LEG CHANNEL OPTIONS PROVIDE GOALIES WITH THE ABILITY TO CUSTOMIZE THEIR FIT. A TIGHT FIT IS DESIGNED TO PROVIDE A SECURE Feel of the Pad centered on the Leg. Goalies with Less Flexibility Prefer a Loose fit and open Leg Channel, which provide More Room for the knee and calf to position closer to the Inside Edge.





**BOOT STRAP OPTIONS** 

**KNEE STRAP OPTIONS** 







#### **CENTER LEG OPTIONS**







#### KNEE CRADLE OPTIONS

KNEE CRADLE OPTIONS ARE BASED ON THE TYPE OF KNEE PROTECTOR YOU WEAR AND HOW MUCH ROOM IS NEEDED To transition from the center of the goal pad into the knee raiser to create a solid seal to the ice.







RECESSED FOAM NO WRAP



RECESSED FOAM WITH KNEE CRADLE WRAP\*

**STOCK OPTION** \* AVAILABLE AS REMOVABLE



(STOCK OPTION)

THIGH PROTECTOR ATTACHMENT





LACE TAB



#### TOE ARRANGEMENT OPTIONS

# AXIS САТСН GLOVE

EXPERIENCE THE LIGHTWEIGHT PROTECTION AND COVERAGE OF THE NEW AXIS GLOVE. ENGINEERED FOR A GAME-READY FEEL, YOU'LL BE MAKING GLOVE SAVES ALL DAY LONG.

MOLDED BACKHAND FLEXIBLE IMPACT PROTECTION.

TECH 001

#### TECH 002

D30<sup>®</sup> **SMART MATERIAL** HIGH-PERFORMANCE IMPACT PROTECTION.

#### PALM MATERIAL







#### WRIST OPTIONS

WEBBING STRAP (STOCK OPTION)

**CUFF / THUMB OPTIONS** 



580 ANGLE







600 ANGLE

#### **"T" POCKET OPTIONS**



# AXIS BLOCKER

WELCOME TO DEFLECTION PERFECTION. THE NEW AXIS BLOCKER COMBINES PROTECTION, RANGE OF MOTION AND A BALANCED LIGHTWEIGHT DESIGN FOR ULTIMATE REBOUND CONTROL.



#### TECH 001

D30<sup>®</sup> SMART MATERIAL LOW-PROFILE IMPACT PROTECTION.

#### TECH 002

MOLDED 3-PIECE CUFF MAXIMUM FLEXIBILITY AND ENHANCED RANGE OF MOTION.

# AXIS BLOCKER

#### FINGER PROTECTION OPTIONS



CURVED FINGER PROTECTION





STRAIGHT FINGER PROTECTION

#### PALM MATERIAL OPTIONS





GREY NASH

**CUFF OPTIONS** 



BEIGE NASH



SUREGRIP

**STOCK OPTION** 

#### **BINDING OPTIONS**



ONE- PIECE CUFF





PALM POSITION OPTIONS

**STOCK OPTION** 



BINDINGLESS

STOCK OPTION






HALF PIECE CUFF



\* ONLY OFFERED ON ONE PIECE CUFF CONSTRUCTION

HAND FIT OPTIONS





# EXTREME FLEX 4 PADS

BUILDING OFFTHEICONIC STANLEY CUP-WINNING GOALIE PAD. THE EXTREME FLEX 4 PUSHES THE LIMITS OF DESIGN WHILE PROVIDING THE COMPETITIVE ADVANTAGE OF FOOT SPEED AND SEAL TO THE ICE.

#### TECH 001

#### DUAL1TECORE TECHNOLOGY

TORSIONAL FLEX TO MAXIMIZE MOVEMENT ON YOUR FEET MERGES WITH A REINFORCED STIFFER THIGH RISE TO DELIVER SEAL AND COVERAGE TO THE ICE.




#### TECH 002

QUICK MOTION STRAP SYSTEM

THE PERFECT BALANCE OF FIT AND RESPONSIVENESS TO ADAPT TO BUTTERFLY DROPS AND RECOVERY.





#### FLEXIBLE TOE STRING SYSTEM

TECH 003

A DYNAMIC FIT SYSTEM TO ATTACH YOUR SKATE TO YOUR PAD, THEREBY OPTIMIZING CONNECTIVITY AND MOBILITY.

#### CORE OPTIONS

TWO INJECTION MOLDED INNER CORE DESIGNS ARE OFFERED TO PROVIDE FLEX OPTIONS FROM BELOW THE KNEE up to the thigh to maximize your five-hole coverage based on how wide or narrow your butterfly is.



RECESSED FOAM

WITH OUTER

**KNEE WRAP** 

\* AVAILABLE AS REMOVABLE

RECESSED FOAM

CRADLE WRAP\*

WITH KNEE

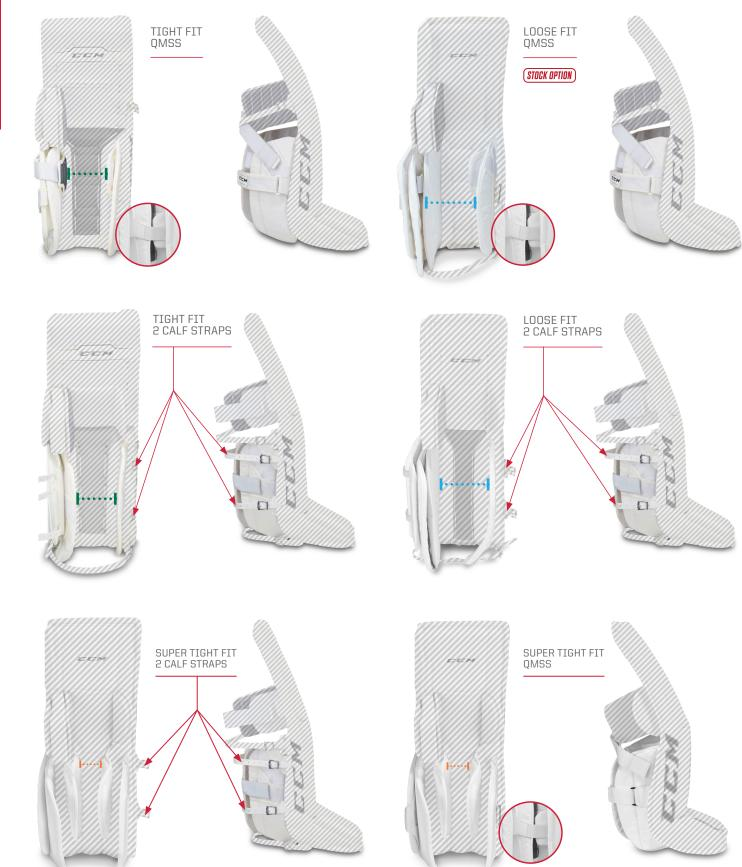
(STOCK OPTION)

RECESSED FOAM

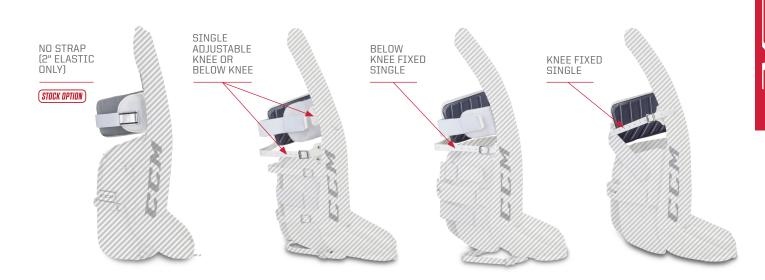
NO WRAP

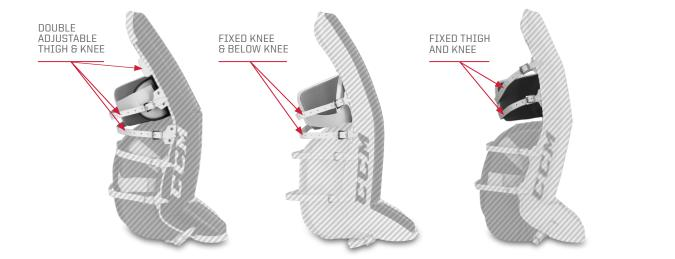
#### INNER CHANNEL / LEG CHANNEL OPTIONS

THE LEG CHANNEL IS A PERSONAL PREFERENCE BASED ON WHETHER THE GOALIE WANTS A LOOSE OR TIGHT FIT. A TIGHT FIT LEG Channel Works best with a shallow ultra soft epe core. If a loose fit leg channel is desired it is best to select a shallow soft epe core.



#### KNEE STRAP OPTIONS THE BEST LEG STRAP OPTION MATCHES THE FLEXIBILITY OF THE GOAL PAD FROM THE KNEE UP. A DOUBLE BREAK CORE WORKS WELL WITH STRAPS ABOVE THE KNEE. A STIFFER SINGLE BREAK CORE WORKS WELL WITH LEG STRAPS AT OR BELOW THE KNEE.





#### **BOOT STRAP OPTIONS**



NO STRAP



#### CENTER LEG OPTIONS





TOE ARRANGEMENT OPTIONS







JENPRO HD FOAM WITH LACING

(STOCK OPTION)

#### **BOOT CHANNEL OPTIONS**



DEEP ULTRA SOFT



#### THIGH PROTECTOR ATTACHMENT



NO LACE TAB



LACE TAB

## EXTREME FLEX 4 CATCH GLOVE

ULTIMATE CULMINATION OF PLAYABILITY AND FEEL THE EXTREME FLEX 4 CATCH GLOVE IS METICULOUSLY ENGINEERED AND HANDCRAFTED TO A GAME READY FEEL.

TECH 003

**STRAP** EASE OF ADJUSTMENT.

DOUBLE TPOCKET PUCK TRACKING AND VISIBILITY.

D30<sup>®</sup> TECHNOLOGY HIGH-PERFORMANCE IMPACT PROTECTION.



EFLEX 4 CATCHER



GREY NASH



STOCK OPTION









# EXTREME FLEX 4 BLOCKER

THE EXTREME FLEX 4 BLOCKER TRANSFERS PUCK ENERGY TO PROPEL IT TO THE CORNER, AND HAS A BALANCED LIGHTWEIGHT DESIGN TO CONTROL REBOUNDS.

> REDESIGNED INSIDE THUMB PROTECTOR

PROTECTION TO INCREASE BLOCKING COVERAGE.

#### TECH 003

D3C

TECH 002

D30<sup>®</sup> TECHNOLOGY LOW-PROFILE IMPACT PROTECTION.

QUICK RELEASE WRIST STRAP PRO-INSPIRED DESIGN TO LOCK YOUR WRIST.



#### PALM MATERIAL OPTIONS



BINDINGLESS

(STOCK OPTION)

WITH BINDING

STRAIGHT FINGER PROTECTION

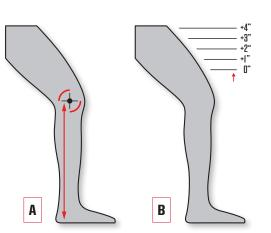
STOCK OPTION

#### **GOALIE LEG PAD**

- 1- Measure the distance from the floor (bare foot) to the middle of the knee cap, straight up, knee slightly bent.
- 2- Take the height of the goalie.
- 3- Look at the chart and try size accordingly.
- 4- Thigh rise sizing are based off goalie's personal preference.

#### JAMBIÈRE DE GARDIEN

- 1- Mesurez la distance entre le sol (pied nu) et le milieu du genou, droit, le genou légèrement penché.
- 2- Prenez le dessus du gardien de but.
- 3- Regardez le graphique et essayez la taille en conséquence.
- 4- La taille de la cuisse est basée sur la préférence personnelle du gardien de but.



|   | GOALIE'S HEIGHT<br>(FT)                           | 3'10"       | 4'0"         | 4'2"         | 4'4"         | 4'8"         | 4'10"        | 5'0"         | 5'2"                  | 5'4"         | 5'6"         | 5'7"             | 5'8"         | 5'9"         | 5'10"                 | 5'11"        | 6'0"                  | 6'1"         | 6'2"         | 6'3"         | 6'4"         | 6'5"                  | 6'6"                  | 6'7"         |
|---|---|-------------|--------------|--------------|--------------|--------------|--------------|--------------|-----------------------|--------------|--------------|------------------|--------------|--------------|-----------------------|--------------|-----------------------|--------------|--------------|--------------|--------------|-----------------------|-----------------------|--------------|
|   | GRANDEUR DU GARDIEN<br>(M)                        | lm17        | 1m22         | lm27         | 1m32         | 1m42         | 1m47         | 1m52         | lm57                  | 1m63         | 1m68         | 1m70             | 1m73         | 1m75         | 1m78                  | 1m80         | 1m83                  | 1m85         | 1m88         | 1m91         | 1m93         | 1m96                  | 1m98                  | 2m00         |
| Δ | FLOOR TO KNEE MEASUREMENT<br>(IN)                 | 13"<br>& -  | 13"<br>13.5" | 13.5"<br>14" | 14"<br>14.5" | 15"<br>15.5" | 15.5"<br>16" | 16"<br>16.5" | 16 <u>.</u> 5"<br>17" | 17"<br>17.5" | 17.5"<br>18" | 18"<br>18.5"     | 18.5"<br>19" | 19"<br>19.5" | 19 <u>.</u> 5"<br>20" | 20"<br>20.5" | 20 <u>.</u> 5"<br>21" | 21"<br>21.5" | 21.5'<br>22" | 22"<br>22.5" | 22.5"<br>23" | 2 <u>3</u> "<br>23.5" | 23 <u>.</u> 5"<br>24" | 24"<br>24.5" |
| A | MESURE DU PLANCHER AU GENOU<br>(CM)               | 33.0<br>& - | 33.0<br>34.3 | 34.3<br>35.6 | 35.6<br>36.8 | 38.1<br>39.4 | 39.4<br>40.6 | 40.6<br>41.9 | 41.9<br>43.2          | 43.2<br>44.5 | 44.5<br>45.7 | 45.7<br>47       | 47<br>48.3   | 48.3<br>49.5 | 49.5<br>50.8          | 50.8<br>52.1 | 52.1<br>53.3          | 53.3<br>54.6 | 54.6<br>55.9 | 55.9<br>57.2 | 57.2<br>58.4 | 58.4<br>59.7          | 59.7<br>61            | 61<br>62.2   |
|   | PAD SIZE / GRANDEUR<br>(IN)                       | 20"         | 21"          | 22"          | 23"          | 24"          | 26"          | 28"          | 29"                   | 30"          | 31"          | 31"              | 32"          | 32"          | 33"                   | 33"          | 34"                   | 34"          | 35"          | 35"          | 36"          | 36"                   | 37"                   | 37"          |
|   |   |             |              |              |              |              |              |              |                       |              |              | 0"               | 9.5"         | 9.5"         | 10"                   | 10"          | 10.5"                 | 10.5"        | ll"          | 11"          | 11.5"        | 11.5"                 | 12"                   | 12"          |
|   | THIGH RISE MEASUREMENT<br>Above the knee cap      |             |              |              |              |              |              |              |                       |              |              | .+0.5"           | 10"          | 10"          | 10.5"                 | 10.5"        | 11"                   | 11"          | 11.5"        | 11.5"        | 12"          | 12"                   | 12.5"                 | 12.5"        |
|   | ABUVE THE KNEE GAP<br>(+IN)                       |             |              |              |              |              |              |              |                       |              |              | .+1.0"<br>.+1.5" | 10.5"        | 10.5"        | 11"                   | 11"<br>11.5" | 11.5"                 | 11.5"        | 12"          | 12"<br>12.5" | 12.5"        | 12.5"<br>13"          | 13"                   | 13"<br>13.5" |
| В | (*m)  |             |              |              |              |              |              |              |                       |              |              | .+1.5"<br>.+2.0" | 11"<br>11.5" | 11"<br>11.5" | 11.5"<br>12"          | 11.5         | 12"<br>12.5"          | 12"<br>12.5" | 12.5"<br>13" | 12.5         | 13"<br>13.5" | 13                    | 13.5"<br>14"          | 13.5         |
|   |   |             |              |              |              |              |              |              |                       |              |              | .+2.5"           | 11.5         | 11.5         | 12.5"                 | 12.5"        | 13"                   | 13"          | 13.5"        | 13.5"        | 13.3         | 13.3                  | 14.5"                 | 14.5"        |
|   | ' MESURE DE LA JAMBIÈRE<br>AU DESSUS DE LA ROTULE |             |              |              |              |              |              |              |                       |              |              | .+3.0"           | 12.5"        | 12.5"        | 13"                   | 13"          | 13.5"                 | 13.5"        | 14"          | 14"          | 14.5"        | 14.5"                 | 15"                   | 15"          |
|   | AU DE3303 DE LA NUTULE<br>(+IN)                   |             |              |              |              |              |              |              |                       |              |              | .+3.5"           | 13"          | 13"          | 13.5"                 | 13.5"        | 14"                   | 14"          | 14.5"        | 14.5"        | 15"          | 15"                   | 15.5"                 | 15.5"        |
|   | ,   |             |              |              |              |              |              |              |                       |              |              | .+4.0"           | 13.5"        | 13.5"        | 14"                   | 14"          | 14.5"                 | 14.5"        | 15"          | 15"          | 15.5"        | 15.5"                 | 16"                   | 16"          |

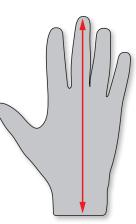
#### **GOALIE CATCHER**

Measure the distance from the middle finger tip to the bottom of your palm.

#### **MITAINE DE GARDIEN**

Mesurez la distance entre le bout du Majeur et le bas de la paume.

|                        | SEN       | llOR     | INTERMEDIATE | JUNIOR     | YOUTH      |
|------------------------|-----------|----------|--------------|------------|------------|
| HAND SIZE (IN)         | 7 - 1     | 8.5"     | 6 - 7"       | 5.5 - 6.5" | 4.5 - 5.5" |
| MESURE DE LA MAIN (CM) | 18 -      | 21.5     | 15 - 18      | 14 - 16.5  | 11.5 - 14  |
| HAND SIZE (IN)         | 7.5 - 8"  | 7 - 7.5" |              |            |            |
| MESURE DE LA MAIN (GM) | 19 - 20.5 | 18 - 19  |              |            |            |
|                        | REG       | INT      |              |            |            |





Measure the distance from the middle finger tip to the bottom of your palm.

#### **BLOQUEUR DE GARDIEN**

lesurez la distance entre le bout du lajeur et le bas de la paume.

|                        |             | SENIOR    |          | INTERMEDIATE | JUNIOR     | YOUTH      |
|------------------------|-------------|-----------|----------|--------------|------------|------------|
| HAND SIZE (IN)         |             | 7 - 8.5"  |          | 6 - 7"       | 5.5 - 6.5" | 4.5 - 5.5" |
| MESURE DE LA MAIN (CM) |             | 18 - 21.5 |          | 15 - 18      | 14 - 16.5  | 11.5 - 14  |
| HAND SIZE (IN)         | 8 - 8.5"    | 7.5 - 8"  | 7 - 7.5" |              |            |            |
| MESURE DE LA MAIN (CM) | 20.5 - 21.5 | 19 - 20.5 | 18 - 19  |              |            |            |
|                        | XL          | REG       | INT      |              |            |            |

#### **GOALIE ARM & BODY**

Measure the distance from wrist to wrist.

#### **PLASTRON DE GARDIEN**

Mesurez la distance de poignet à poignet.

|              |        | ARM SPAN (IN) | ENVERGURE DES BRAS (CM) |
|--------------|--------|---------------|-------------------------|
|              | XLARGE | 56 - 57.5"    | 142 - 146               |
| 000          | LARGE  | 54.5 - 56"    | 138 - 142               |
| PRO          | MEDIUM | 53 - 54.5"    | 134 - 138               |
|              | SMALL  | 51.5 - 53"    | 130 - 134               |
|              | XL     | 56 - 57.5"    | 142 - 146               |
| 05000        | L      | 54.5 - 56"    | 138 - 142               |
| SENIOR       | М      | 53 - 54.5"    | 134 - 138               |
|              | S      | 51.5 - 53"    | 130 - 134               |
|              | L      | 48.5 - 50"    | 122 - 126               |
| INTERMEDIARE | М      | 47 - 48.5"    | 118 - 122               |
|              | S      | 45.5 - 47"    | 114 - 118               |
|              | L/XL   | 40.5 - 42"    | 102 - 106               |
| JUNIOR       | S/M    | 39 - 40.5"    | 98 - 102                |
|              | OSFA   | 37.5"         | 95.25                   |
| YOUTH        | L/XL   | 37.5"         | 95.25                   |
|              | S/M    | 36"           | 91.44                   |

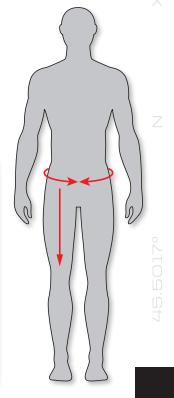
#### **GOALIE PANT**

Measure the waist circumference along with the distance from your waist to the knee

#### **PANTALON DE GARDIEN**

Mesurez la circonférence de votre taille ainsi que la distance entre votre hanche et votre genou.

|              | SIZE   | WAIST (IN) | TAILLE (CM) | HIP TO KNEE (IN) | HANCHE À GENOU (CM) |
|--------------|--------|------------|-------------|------------------|---------------------|
|              | XLARGE | 38 - 42"   | 97 - 107    | 16.5 - 17.5"     | 42 - 44             |
| 054100       | LARGE  | 34 - 38"   | 86 - 97     | 16 - 17"         | 40 - 43             |
| SENIOR       | MEDIUM | 32 - 36"   | 81 - 92     | 15.5 - 16.5"     | 39 - 41             |
|              | SMALL  | 28 - 32"   | 71 - 81     | 15 - 16"         | 38 - 40             |
|              | L      | 29 - 31"   | 74 - 79     | 15 - 16"         | 38 - 40             |
| INTERMEDIATE | М      | 28 - 30"   | 71 - 76     | 14.5 - 15.5"     | 37 - 39             |
|              | S      | 27 - 29"   | 69 - 74     | 14 - 15"         | 36 - 38             |
|              | OSFA   | 24 - 27"   | 61 - 69     | 14 - 15"         | 36 - 38             |
| JUNIOR       | L/XL   | 23 - 25"   | 59 - 64     | 13.5 - 14.5"     | 35 - 37             |
|              | S/M    | 22 - 24"   | 56 - 61     | 13 - 14"         | 34 - 36             |
| YOUTH        | OSFA   | 20 - 22"   | 51 - 56     | 13"              | 34                  |



# AXIS PRO STICK

OUR NEW AXIS PRO SERIES WAS BORN TO DELIVER GREAT PERFORMANCE AND FEEL BETWEEN THE POSTS. DEFEND YOUR CREASE LIKE A PRO WITH ENHANCED SHAFT DURABILITY, IMPROVED PADDLE AND BLADE THICKNESS, PLUS NEW CUTTING-EDGE NANOLITE CARBON LAYERING TECHNOLOGY. THE NEW LIGHTWEIGHT CONSTRUCTION PUTS THIS SERIES OVER THE TOP AND READY FOR THE NEXT SAVE.

#### TECH 001

#### NEW NANOLITE CARBON LAYERING

EXPERIENCE LIGHTWEIGHT TO A NEW LEVEL WITH THE INNOVATIVE HIGH PERFORMANCE CARBON LAYERING DEVELOPED BY THE CCM ENGINEERING TEAM. COMBINED WITH EXTREMELY THIN SIGMATEX® SPREAD TOW TECHNOLOGY ALLOWS US TO ACHIEVE LAYERS MICRO-THIN CARBON FIBER AT OPTIMIZED ANGLES SO YOUR STICK IS NOT ONLY INCREDIBLY LIGHT, IT'S INCREDIBLY STRONG.

#### TECH 002

#### ADDED FEEL

ZEROFLUX TECHNOLOGY DAMPENS VIBRATIONS FOR SUPERIOR REBOUND MANAGEMENT AND UPGRADED STICK HANDLING.

#### TECH 003

#### OPTIMIZED PADDLE AND BLADE DESIGN

THE NEW STREAMLINED SHAPE MAKES EVERY STICK IN THE AXIS PRO SERIES LIGHTWEIGHT AND EXTREMELY HIGH PERFORMING.

|    | CONSTRUCTION | COMPOSITE STRUCTURE<br>WITH ZEROFLUX<br>TECHNOLOGY | Super lightweight structure built to dampen vibrations for uncompromised puck feel and rebound control.   | տ |
|----|--------------|--|---|---|
|    | SHAFT        | NEW NANOLITE<br>Carbon Layering                    | High-Performance Carbon Layering technology combined with Sigmatex® Spread Tow creates a stick that's both incredibly light and incredibly strong.  | X |
| 63 | MATERIAL     | SILVER SPREAD TOW ON<br>Shaft paddle and blade     | Developed by a world leader in aerospace technology specifically for CCM, this high-performance spread tow fabric features an innovative weaving process that makes this stick light, strong and durable. | C |
|    | GRIP         | PEEL-PLY TECHNOLOGY                                | Optimized texture reduces weight while increasing puck control.   |   |
|    |              | EE.  | CX15 PRO LE LE MI   |   |

#### SHOULDER SHAPE OPTIONS

WHITE

RED

SPORT GOLD

BLACK









ORANGE

YELLOW

KELLY GREEN PURE GOLD

### EXTREME LEX TECH 001 STICK

EXTREME FLEX 4 GOAL STICK LINE IS THE RESULT OF A CLOSE AND LONG-STANDING COLLABORATION WITH NHL GOALIES. BY INTEGRATING SIGMATEX ST INTO THE SHAFTS AND BLADES AND INNEGRA FIBER INTO THE PADDLE, THE RESULTING LEVEL OF PERFORMANCE AND FEEL IS UNMATCHED IN THE INDUSTRY.

#### APPROVED BY PRO

THE EFLEX4 WAS DEVELOPED BY WORKING CLOSELY WITH NHL GOALIES OVER SEVERAL YEARS. THIS HAS RESULTED IN AN INCRESE OF PRO GOALIES SWITCHING TO CCM COMPOSITE GOAL STICKS.

#### TECH 002

#### ADDED FEEL

ZEROFLUX TECHNOLOGY DAMPENS VIBRATIONS FOR SUPERIOR REBOUND MANAGEMENT AND UPGRADED STICK HANDLING.

#### TECH 003

#### LIGHTWEIGHT

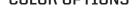
- THIN PADDLE AND TABLE.
- SIGMATEX SHAFT AND INNEGRA PADDLE.

| SIGMATEX® SPREAD TOW  | Developed by a world leader in aerospace technology specifically for CCM, this high-performance spread tow fabric features an innovative weaving process that makes this stick light, strong and durable. |
|---|---|
| INNEGRA FIBER   | Incredibly lightweight, this high-performance fiber boasts an incredible strength to weight ratio and the ability to dampen vibrations.   |
| SHAFT IMPROVEMENTS  | New rounded shape and reinforced construction for greater corner strength and impact resistance.  |
| ADDED FEEL  | ZeroFlux technology dampens vibrations to offer better rebound man-<br>agement while providing great shooting and passing control.  |
| COMPOSITE STRUCTURE WITH INNEGRA<br>Fiber and zeroflux technology | Lightweight, streamlined structure designed to dull vibrations for uncompromised puck feel and rebound control.   |
| NEW ROUNDED SHAPE   | Combined with reinforced construction, this new rounded shape delivers greater impact resistance.   |
| SIGMATEX® SPREAD TOW SHAFT  | Developed by a world leader in aerospace technology specifically for CCM, this high-performance spread tow fabric features an innovative weaving process that makes this stick light, strong and durable. |
| RE-DESIGNED AND<br>Improved stiktak grip                          | Optimized design features a raised grip for greater control.  |
|   | INNEGRA FIBER<br>SHAFT IMPROVEMENTS<br>ADDED FEEL<br>COMPOSITE STRUCTURE WITH INNEGRA<br>FIBER AND ZEROFLUX TECHNOLOGY<br>NEW ROUNDED SHAPE<br>SIGMATEX® SPREAD TOW SHAFT<br>RE-DESIGNED AND              |









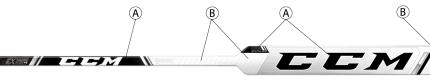
NAVY

WHITE

RED

SPORT GOLD

YELLOW





KELLY GREEN


EXI


STEEP

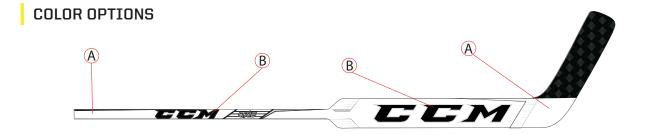
45.5017°

| CONSTRUCTION | COMPOSITE STRUCTURE<br>Featuring zeroflux techonology | A lightweight structure designed to diminish vibrations for uncompromised feel and rebound control.  |
|--------------|---|--|
| SHAFT        | BETTER COMPACTION CONSISTENCY                         | Enhanced durability due to greater shaft strength.   |
| MATERIAL     | SILVER SIGMATEX SHAFT                                 | An exclusive spread tow fabric developed by one of the world's leaders in composite technology that is not only ultra-lightweight, but very strong due its high tension weaving process. |
| GRIP         | RE-DESIGNED AND IMPROVED STIKTAK<br>GRIP              | Redesigned and re-oriented raised grip to provide greater control while shortening the grip area on the backhand for a quicker pokecheck.  |

#### SHOULDER SHAPE OPTIONS









A = BASE COLOR (PAINT) B = DECAL COLOR ORANGE BLACK RED SPORT GOLD ROYAL BLUE NAVY WHITE PHOENIX RED YELLOW FOREST GREEN PURE GOLD KELLY GREEN MAROON BLACK WHITE RED SPORT GOLD ORANGE YELLOW KELLY GREEN PURE GOLD WHITE YELLOW RED BLACK NAVY SPORT GOLD WHITE RED SPORT GOLD YELLOW ORANGE NAVY KELLY GREEN


SIXD

73.50

20







|   |  |  | BOBBOUSKY<br>BOBBOUSKY                           | DORDAN<br>DORDAN<br>BINNINGTON                    | <b>BRNK</b>  |   |
|---|--|--|--|---|--|---|
| KNEE<br>CRADLE                                  | RECESSED FOAM<br>NO WRAP                             | SOFT FOAM<br>NO OUTER KNEE WRAP                      | SOFT<br>SUPER TIGHT                              | RECESSED FOAM WITH<br>OUTER KNEE WRAP             | RECESSED FOAM<br>WITH OUTER<br>KNEE WRAP             | SOFT FOAM<br>NO OUTER KNEE WRAP                       |
| TOE<br>ARRANGEMENT                              | JENPRO HD FOAM<br>WITH LACING                        | JENPRO HD FOAM<br>WITH LACING                        | JENPRO HD FOAM<br>WITH LACING                    | JENPRO HD FOAM<br>WITH LACING                     | JENPRO HD FOAM<br>WITH LACING                        | JENPRO HD<br>WITH LACING                              |
| FLEX<br>OPTION                                  | PRECURVED<br>SINGLE BREAK CORE<br>SINGLE BREAK OUTER | PRECURVED<br>SINGLE BREAK CORE<br>SINGLE BREAK OUTER | PRECURVED<br>SINGLE BREAK CORE<br>NO BREAK OUTER | PRE-CURVED<br>DOUBLE BREAK CORE<br>NO BREAK OUTER | PRECURVED<br>SINGLE BREAK CORE<br>SINGLE BREAK OUTER | PRE-CURVED<br>SINGLE BREAK CORE<br>SINGLE BREAK OUTER |
| KNEE STRAP<br>OPTIONS                           | BELOW KNEE<br>FIXED SINGLE                           | KNEE FIXED<br>SINGLE                                 | BELOW KNEE<br>FIXED SINGLE                       | KNEE FIXED SINGLE                                 | KNEE FIXED SINGLE                                    | BELOW KNEE<br>FIXED DOUBLE                            |
| INNER LEG<br>CHANNEL<br>& CALF STRAP<br>OPTIONS | TIGHT FIT<br>2 CALF STRAPS                           | LOOSE FIT<br>2 CALF STRAPS                           | SUPER TIGHT FIT<br>NO CALF STRAP                 | LOOSE FIT<br>2 CALF STRAPS                        | TIGHT FIT<br>NO CALF STRAPS                          | LOOSE FIT<br>2 CALF STRAPS                            |
| LEG & BOOT<br>CHANNEL                           | DEEP ULTRA SOFT                                      | DEEP ULTRA SOFT                                      | DEEP SOFT  | DEEP STIFF  | DEEP STIFF   | DEEP ULTRA SOFT                                       |
| BOOT STRAP<br>SYSTEM                            | NO STRAP   | UNDER HEEL   | NO STRAP   | BEHIND HEEL                                       | NO STRAP   | UNDER HEEL  |


| ്റ         |
|------------|
|            |
| പ          |
| Ľ          |
| 0          |
|            |
| _ <u>Z</u> |
|            |
|            |
| ╞          |
|            |
|            |
| E E        |
|            |
|            |
|            |
|            |

 $\geq$ 

| BITICH<br>BITICH                                  | AGB<br>MARKSTRON                                  | SEMVON<br>VARIAMOV                                   | BRADEN<br>BRADEN                                     | CARTER<br>HUTTON                                      | Sarbos<br>Sarbos                                      |   |
|---|---|--|--|---|---|---|
| RECESSED FOAM<br>WITH OUTER<br>KNEE WRAP          | RECESSED FOAM<br>WITH OUTER<br>KNEE WRAP          | SOFT<br>SUPER TIGHT                                  | SOFT<br>SUPER TIGHT                                  | RECESSED FOAM<br>WITH OUTER<br>KNEE WRAP              | RECESSED FOAM<br>NO OUTER<br>KNEE WRAP                | KNEE<br>CRADLE                                  |
| JENPRO HD FOAM<br>WITH LACING                     | JENPRO HD FOAM<br>WITH LACING                     | JENPRO HD FOAM<br>WITH LACING                        | JENPRO HD FOAM<br>WITH LACING                        | JENPRO HD FOAM<br>WITH BUNGEE LACE                    | JENPRO HD FOAM<br>WITH LACING                         | TOE<br>ARRANGEMENT                              |
| PRE-CURVED<br>SINGLE BREAK CORE<br>NO BREAK OUTER | PRE-CURVED<br>SINGLE BREAK CORE<br>NO BREAK OUTER | PRECURVED<br>SINGLE BREAK CORE<br>SINGLE BREAK OUTER | PRECURVED<br>SINGLE BREAK CORE<br>SINGLE BREAK OUTER | PRE-CURVED<br>SINGLE BREAK CORE<br>SINGLE BREAK OUTER | PRE-CURVED<br>SINGLE BREAK CORE<br>SINGLE BREAK OUTER | FLEX<br>OPTION                                  |
| BELOW KNEE<br>FIXED SINGLE                        | NO STRAP  | NO STRAP   | FIXED THIGH<br>& KNEE                                | NO STRAP  | NO STRAP  | KNEE STRAP<br>OPTIONS                           |
| TIGHT FIT<br>2 CALF STRAPS                        | TIGHT FIT<br>NO CALF STRAP                        | SUPER TIGHT FIT<br>NO CALF STRAPS                    | SUPER TIGHT FIT<br>3 CALF STRAPS                     | LOOSE FIT<br>NO CALF STRAP                            | SUPER TIGHT FIT<br>NO CALF STRAP                      | INNER LEG<br>CHANNEL<br>& CALF STRAP<br>OPTIONS |
| DEEP STIFF  | DEEP SOFT   | DEEP STIFF   | DEEP SOFT  | DEEP STIFF  | DEEP SOFT   | LEG & BOOT<br>CHANNEL                           |
| BEHIND HEEL                                       | NO STRAP  | NO STRAP   | UNDER HEEL   | BEHIND HEEL   | NO STRAP  | BOOT STRAP<br>SYSTEM                            |

|                         | HELLEBUYCK |  |  |
|-------------------------|------------|--|--|
| FT FDAM<br>ER KNEE WRAP | RO HD FOAM |  |  |

|   | BRAN   | PHUP<br>GRUBAUER                                      | MARC-ANDRE<br>FLEURY                                 |  | CONVOR<br>HELLEBUYCH                             |
|---|--|---|--|--|--|
|   | EX TREME   | EX TREME  | PREMIER II   | PREMIER II                                       | PREMIER II                                       |
| KNEE<br>CRADLE                                  | RECESSED FOAM<br>WITH OUTER<br>KNEE WRAP             | RECESSED FOAM<br>WITH OUTER<br>KNEE WRAP              | SOFT FOAM<br>NO OUTER<br>KNEE WRAP                   | SOFT FOAM<br>WITH OUTER KNEE<br>WRAP             | SOFT FOAM<br>NO OUTER KNEE WRAP                  |
| TOE<br>ARRANGEMENT                              | JENPRO HD FOAM<br>WITH LACING                        | JENPRO HD FOAM<br>WITH LACING                         | JENPRO HD FOAM<br>WITH LACING                        | JENPRO HD FOAM<br>WITH LACING                    | JENPRO HD FOAM<br>WITH LACING                    |
| FLEX<br>OPTION                                  | PRECURVED<br>DOUBLE BREAK CORE<br>DOUBLE BREAK OUTER | PRE-CURVED<br>SINGLE BREAK CORE<br>SINGLE BREAK OUTER | PRECURVED<br>SINGLE BREAK CORE<br>SINGLE BREAK OUTER | PRECURVED<br>DOUBLE BREAK CORE<br>NO BREAK OUTER | PRECURVED<br>DOUBLE BREAK CORE<br>NO BREAK OUTER |
| KNEE STRAP<br>OPTIONS                           | FIXED THIGH & KNEE                                   | BELOW KNEE<br>FIXED DOUBLE                            | KNEE FIXED<br>SINGLE                                 | FIXED THIGH<br>& BELOW KNEE                      | BELOW KNEE<br>FIXED DOUBLE                       |
| INNER LEG<br>CHANNEL<br>& CALF STRAP<br>OPTIONS | LOOSE FIT<br>2 CALF STRAPS                           | TIGHT FIT<br>CALF STRAPS                              | OPEN LEG CHANNEL<br>3 CALF STRAPS                    | LOOSE FIT<br>2 CALF STRAPS                       | OPEN LEG CHANNEL<br>3 CALF STRAPS                |
| LEG & BOOT<br>CHANNEL                           | DEEP ULTRA SOFT                                      | DEEP STIFF  | SHALLOW STIFF  | SHALLOW STIFF                                    | SHALLOW SOFT                                     |
| BOOT STRAP<br>SYSTEM                            | BEHIND HEEL  | UNDER HEEL  | UNDER HEEL   | UNDER HEEL                                       | UNDER HEEL                                       |



AT CCM, HOCKEY IS IN OUR BLOOD.

WE HAVE BEEN LACING OUR SKATES FOR 120 YEARS, AND YOU CAN STILL FIND US ON THE ICE ALMOST EVERY MORNING BEFORE WORK.

WE LIVE HOCKEY, SPIT CHICKLETS, AND GROW OUR BEARDS WITH PRIDE FOR EVERY PLAYOFF RUN. OUR MISSION IS TO PUT THE PUCK IN THE BACK OF THE NET. TO UNLOCK THE FULL POTENTIAL OF EVERY CCM ATHLETE FROM POND TO FORUM BY DELIVERING INNOVATION TO MAXIMIZE PERFORMANCE, AND IGNITE IN THEM THE SELF-CONFIDENCE TO CHASE THEIR DREAM.

CULTURALLY WE VALUE TEAMWORK, GRINDING, PINCHING AND PLAYING LIKE THERE'S A "C" ON EVERYBODY'S CHEST AT CCM.

WE'RE A STRONG, UNITED TEAM. WE BELIEVE THAT A TEAM THAT WORKS TOGETHER WILL ALWAYS BEAT A TEAM OF HIGHLY SKILLED INDIVIDUAL PLAYERS. WE'RE WILLING TO DO THE HARD, DIRTY WORK AND MAKE SACRIFICES FOR OUR TEAMMATES; LIKE BLOCKING A SHOT OR TAKING A BIG HIT TO MAKE A PLAY. EVERY TIME WE JUMP OVER THE BOARDS, WE LOOK TO SET OUR TEAMMATES UP FOR SUCCESS. WE KNOW THAT AN ASSIST IS EQUALLY AS IMPORTANT AS A GOAL.

WE PLAY FOR THE CREST ON THE FRONT OF OUR JERSEY AND NOT THE NAME ON THE BACK. IT'S ABOUT WINNING AS A TEAM, NOT PERSONAL GLORY.

WE SWEAT, BREATHE AND BLEED CCM RED EVERY DAY.



WEBSITE CCMHOCKEY.COM

#### TO START YOUR B2B ONLINE SHOPPING, GO TO

WWW.GO2CCMHOCKEY.COM AND CLICK ON "REQUEST LOGIN".

FIND US ON SOCIAL MEDIA





(O) CCMGOALIE



#### HEAD OFFICE LOCATIONS

NORTH America

3400, RAYMOND-LASNIER, MONTRÉAL, QUÉBEC H4R 3L3 CANADA TEL.: (800) 636-5895 FAX: (800) 636-5751

CCM HOCKEY

© 2019 SPORT MASKA INC. ALL RIGHTS RESERVED. CCM® and the stylized CCM logo and registered trademarks of Sport Maska Inc.

NHL AND THE NHL SHIELD ARE REGISTERED TRADEMARKS OF THE NATIONAL HOCKEY LEAGUE. ALL NHL LOGOS AND MARKS AND TEAM LOGOS AND MARKS DEPICTED HEREIN ARE THE PROPERTY OF THE NHL AND THE RESPECTIVE TEAMS AND MAY NOT BE REPRODUCED WITHOUT THE PRIOR WRITTEN CONSENT OF NHL ENTERPRISES, L.P. © NHL 2019. ALL RIGHTS RESERVED. © PHOTOS: GETTY IMAGES.

This catalog may refer to the following trademarks which are owned by the companies whose names appear after the trademark: D30<sup>®</sup> - Design Blue Limited, Sigmatex - Sigmatex (UK) Limited, Innegra Fiber - Innegra Technologies, LLC.

Warning : Hockey is a dangerous collision sport. We recommend that protective equipment and a certified helmet be worn at all times.

SPORT MASKA INC. reserves the right to change all product specifications and/or custom programs. While the information shown in this publication was correct at the time of printing, we reserve the right to discontinue the sale of product or change specifications or designs without notice or obligation. Copyright © Sport Maska Inc. 2019. All Rights Reserved. Printed in Canada.

EUROPE CCM HOCKEY AB GÅRDSVÄGEN 13 SE 16970 SOLNA

SE 10370 SULINA SWEDEN TEL.: + 46 (0) 8 522 352 00 FAX: + 46 (0) 8 522 352 10

